# HOW TO SEARCH QI-Q4 RANKING?

JOURNAL CITATION REPORT (JCR)

## **QUICK INFO**

- Every year, new ranking will be released around July onwards
- For this year 2021, the current JCR ranking is at 2020

## STEP I – THE URL

- From the USM Campus only
- In the browser (preferably Google Chrome),
  - type https://jcr.clarivate.com/jcr/home

- For Outside Campus; go to USM Library first
- http://www.lib.usm.my/index.php/en/
- Off Campus Log In Via OpenAthens
- Please refer "How to open Scopus-JCR-WFH.pdf"

Browse journals

Browse publishers

Browse categories

**Browse countries** 



Clarivate **Products** 

**Journal Citation Reports** 

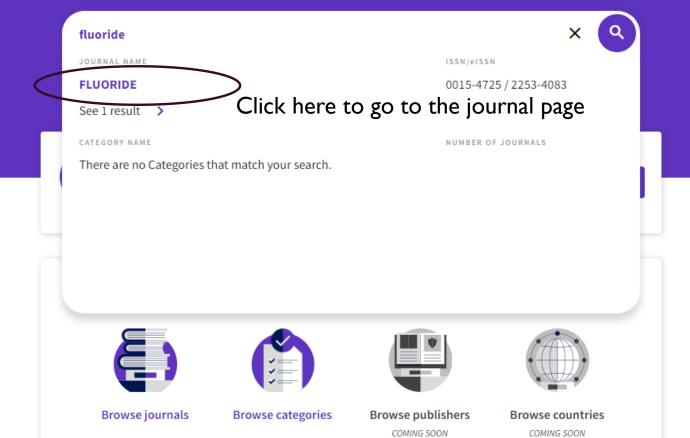
Browse journals Browse categories

Sign In



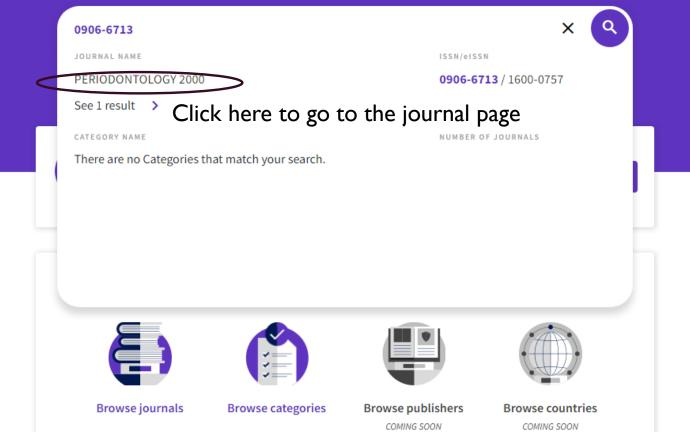
# STEP 3 – TYPE NAME OF THE JOURNAL

# The world's leading journals and publisher-neutral data



## STEP 3 – OR TYPE THE ISSN

# The world's leading journals and publisher-neutral data





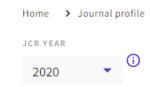
Export

#### **Journal Citation Reports**

Browse journals

Browse categories





# PERIODONTOLOGY 2000

ISSN

0906-6713

EISSN

1600-0757

JCR ABBREVIATION

PERIODONTOL 2000

ISO ABBREVIATION

Periodontol, 2000

#### Journal information

Science Citation Index Expanded (SCIE)

CATEGORY

LANGUAGES

**DENTISTRY, ORAL SURGERY** & MEDICINE - SCIE

> REGION 1ST ELECTRONIC JCR YEAR

English **DENMARK** 1997

#### **Publisher information**

PUBLISHER ADDRESS

WILEY 111 RIVER ST,

**HOBOKEN 07030-**

5774, NJ

Only SCIE provides impact factor and hence come with quartiles Q1-Q4

PUBLICATION FREQUENCY

3 issues/year



## Rank by Journal Impact Factor

Journals within a category are sorted in descending order by Journal Impact Factor (JIF) resulting in the Category Ranking below. A separate rank is shown for each category in which the journal is listed in JCR. Data for the most recent year is presented at the top of the list, with other years shown in reverse chronological order. Learn more

2020       2/92       Q1       98.37         2019       1/91       Q1       99.45         2018       1/91       Q1       99.45         2017       1/91       Q1       99.45         2016       3/90       Q1       97.22         2015       1/91       Q1       99.45         2014       5/88       Q1       94.89         2013       6/83       Q1       93.37         2012       1/83       Q1       99.40         2011       1/81       Q1       99.38         2010       19/77       Q1       75.97					
2018       1/91       Q1       99.45         2017       1/91       Q1       99.45         2016       3/90       Q1       97.22         2015       1/91       Q1       99.45         2014       5/88       Q1       94.89         2013       6/83       Q1       93.37         2012       1/83       Q1       99.40         2011       1/81       Q1       99.38	2020	2/92	Q1	98.37	
2017 1/91 Q1 99.45  2016 3/90 Q1 97.22  2015 1/91 Q1 99.45  2014 5/88 Q1 94.89  2013 6/83 Q1 93.37  2012 1/83 Q1 99.40  2011 1/81 Q1 99.38	2019	1/91	Q1	99.45	
2016     3/90     Q1     97.22       2015     1/91     Q1     99.45       2014     5/88     Q1     94.89       2013     6/83     Q1     93.37       2012     1/83     Q1     99.40       2011     1/81     Q1     99.38	2018	1/91	Q1	99.45	
2015 1/91 Q1 99.45  2014 5/88 Q1 94.89  2013 6/83 Q1 93.37  2012 1/83 Q1 99.40  2011 1/81 Q1 99.38	2017	1/91	Q1	99.45	
2014 5/88 Q1 94.89 2013 6/83 Q1 93.37 2012 1/83 Q1 99.40 2011 1/81 Q1 99.38	2016	3/90	Q1	97.22	
2013 6/83 Q1 93.37 2012 1/83 Q1 99.40 2011 1/81 Q1 99.38	2015	1/91	Q1	99.45	
2012 1/83 Q1 99.40 2011 1/81 Q1 99.38	2014	5/88	Q1	94.89	
2011 1/81 Q1 99.38	2013	6/83	Q1	93.37	
•	2012	1/83	Q1	99.40	
2010 19/77 Q1 75.97	2011	1/81	Q1	99.38	
	2010	19/77	Q1	75.97	

"Rank by Journal Impact Factor" is the **only one** recognised for MyRA

## Rank by Journal Citation Indicator (JCI)

Journals within a category are sorted in descending order by Journal Citation Indicator (JCI) resulting in the Category Ranking below. A separate rank is shown for each category in which the journal is listed in JCR. Data for the most recent year is presented at the top of the list, with other years shown in reverse chronological order. Learn more

CATEGORY

### DENTISTRY, ORAL SURGERY & MEDICINE

4/151

JCR YEAR	JCI RANK	JCI QUARTILE	JCI PERCENTILE	
2020	4/151	Q1	97.68	
2019	1/151	Q1	99.67	
2018	1/147	Q1	99.66	
2017	1/141	Q1	99.65	

- "Rank by Journal Citation Indicator (JCI)" is also available in the same journal page
- They also have quartile, so please do not confuse them with "Rank by Journal Impact factor

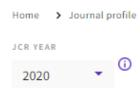
Export

#### **Journal Citation Reports**

Browse journals

Browse categories





# Archives of Orofacial Science

ISSN

1823-8602

EISSN

2231-7163

JCR ABBREVIATION

ARCH OROFAC SCI

ISO ABBREVIATION

Arch. Orofac. Sci.

#### Journal information

EDITION

Emerging Sources Citation Index (ESCI)

CATEGORY

DENTISTRY, ORAL SURGERY & MEDICINE - ESCI

ESCI does not have impact factor and hence no quartile of interest to MyRA

LANGUAGES

REGION

1ST ELECTRONIC JCR YEAR

English

**MALAYSIA** 

2020

#### **Publisher information**

PUBLISHER

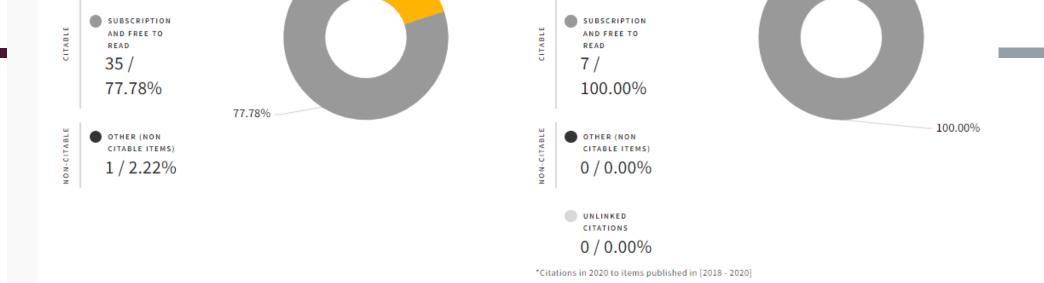
ADDRESS

PUBLICATION FREQUENCY

UNIV SAINS MALAYSIA, SCH DENTAL SCIENCES HEALTH CAMPUS, KUBANG KERIAN, KELANTAN 16150,

MALAYSIA

2 issues/year



## Rank by Journal Citation Indicator (JCI)

Journals within a category are sorted in descending order by Journal Citation Indicator (JCI) resulting in the Category Ranking below. A separate rank is shown for each category in which the journal is listed in JCR. Data for the most recent year is presented at the top of the list, with other years shown in reverse chronological order. Learn more

CATEGORY

#### DENTISTRY, ORAL SURGERY & MEDICINE

## 126/151

JCR YEAR	JCI RANK	JCI QUARTILE	JCI PERCENTILE	
2020	126/151	Q4	16.89	
2019	137/151	Q4	9.60	
2018	127/147	Q4	13.95	
2017	120/141	Q4	15.25	

- This is JCI quartile for Archives of Orofacial Science
- This is not the quartile that you are looking for!

## THE END

Any questions, please contact abdhakim@usm.my